
### 7-1. Components on the Rear Case



Confidential and proprietary-the contents in this service guide subject to change without prior notice Distribution, transmission, or infringement of any content or data from this document without Samsung's written authorization is strictly prohibited.

### 7-2. Pre-requisite

Tweezers / Disass'y Stick / Screw Driver	Anti-static Gloves
Clean Swab	Ethyl Alcohol
OCTA Disassembly Holder	OCTA Disassembly Upper
RG-201	
	1 1000 07A-1 05304 ADDV 100 20140-10


Confidential and proprietary-the contents in this service guide subject to change without prior notice

### 7-3. Parts which must be changed after repair


BOM Description	Picture	Remarks
A/S-SM-J5108 DOUBLE TAPE ASS'Y 1 [GH81-13830A]		
A/S-SM-J5108 DOUBLE TAPE 1 [GH81-13831A]		
A/S-SM-J5108 CONDUCTIVITY DOUBLE TAPE [GH81-13832A] - home key		
A/S-SM-J5108 PORON TAPE ASS'Y 1 [GH81-13833A] - back		Replace when repair Front part
A/S-SM-J5108 PORON TAPE ASS'Y 2 [GH81-13834A] - menu		
OCTA SCF Sponges [GH81-13835A]		

Confidential and proprietary-the contents in this service guide subject to change without prior notice

### 7-4. Disassembly




Confidential and proprietary-the contents in this service guide subject to change without prior notice



Confidential and proprietary-the contents in this service guide subject to change without prior notice Distribution, transmission, or infringement of any content or data from this document without Samsung's written authorization is strictly prohibited.

Confidential and proprietary-the contents in this service guide subject to change without prior notice Distribution, transmission, or infringement of any content or data from this document without Samsung's written authorization is strictly prohibited.

#### 7-5. Aassembly



Confidential and proprietary-the contents in this service guide subject to change without prior notice

